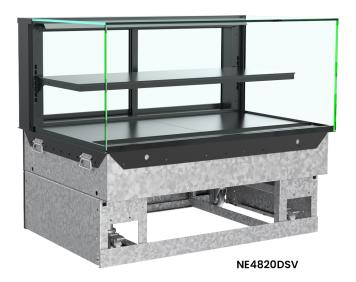
• NE3620DSV 35-3/4"L x 33"D x 20-3/8"H • NE4820DSV 47-3/4"L x 33"D x 20-3/8"H

## Included

- NOTE: Glass warranty only applicable to first point of delivery
- (1) Level of clear glass shelving removable and adjustable on 1" centers
- LED top & shelf lights
- NOTE: Overall case height is 39-5/8" (includes below counter)
- One piece formed ABS plastic tub
- One year parts & labor warranty
- Vertical, fixed front & side UV bonded frameless glass



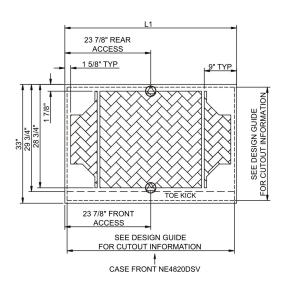
Specify	Standard Features	Additional Options			
FRAME EXTERIOR COLOR	Powder coated Silversan Black	Powder coated (stock/non-stock colors)			
		Stainless steel			
INTERIOR COLOR	Powder coated Silversan Black	NOTE: Interior color must be FDA & NSF approved			
		<ul> <li>Powder coated (stock colors, specify RAL#)</li> </ul>			
		Stainless steel			
BASE	Slide in counter assembly				
LEFT END GLASS	Glass end	No end glass			
RIGHT END GLASS	Glass end	No end glass			
REAR DOORS	Clear glass rear sliding doors	Reflective glass rear sliding doors			
LIGHTS	LED 3500K w/ frosted lens	LED 3000K w/ frosted lens			
		LED 4000K w/ frosted lens			
ELECTRICAL CONNECTION	6' Straight blade power cord	6' Locking blade power cord			
		Electrical leads (non-refrigerated)			
REAR NON-VENTED PANEL	None	Note: Same as Rear Vented Panel without vents			
		Powder coated (stock/non-stock colors)			
		Stainless steel			
MISCELLANEOUS		Adjustable lower cladding (CDR7842)			
		Rear door lock			
		Second year parts & labor warranty			

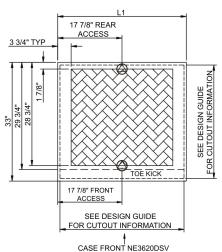
## Structural Concepts

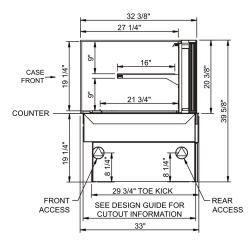
DELIVERING FRESH. ALWAYS.™

Intend	Intended Environment: Type I - Designed to operate in ambient conditions of 75°F with 55% relative humidity unless noted otherwise in system information below.					
Zone	Intended Product To Be Displayed	Warmest Avg Prod Temp °	F			
1	Unpackaged non-refrigerated products	Ambient				

**PLAN VIEW** SIDE VIEW







NOTE: ALL DIMENSIONS APPROXIMATE

ELECTRICAL JUNCTION BOX (SUPPLIED WITH 6" LEADS OR POWER CORD). ONLY (SUPPLIED WITH 1/4" OR 11/2" PVC TUBE).

REFRIGERATION LINE CONNECTION.

SELF-CONTAINED CASE SERVICE ACCESS AREA.

REMOTE FLOOR SINK & UTILITIES ACCESS AREA. DRY CASE SERVICE ACCESS AREA.

Model Technical Specifications																
Model	L"	L1"	L2"	System Circu	it Volts		Phs	Freq	Amps	Watts	Wires	NEMA Plug	SST	Conv. Rack BTUH	Para. Rack BTUH	Est Wt
NE3620DSV	N/A	35.75	.00	Ambient/Lights (N/A)	Circuit #1	110-120	1	60	0.70	8	2+G	5-15P or L5-15P	N/A	N/A	N/A	650
NE4820DSV	N/A	47.75	.00	Ambient/Lights (N/A)	Circuit #1	110-120	1	60	0.70	11	2+G	5-15P or L5-15P	N/A	N/A	N/A	850

\*\*\* Does not include electric defrost on freezer models.

Regulatory Approvals:					
All Models	ETL Listed to UL 65				
	ETL Sanitation to NSF/ANSI 2				
INTERTES.		(205.0045)			



## **Important Notes:**

- 1) ELECTRICAL NOTE: If GFCI is required, a GFCI breaker MUST be used in lieu of a GFCI receptacle
- 2) 19.25" minimum space required beneath counter surface.
- 3) Glass warranty only applicable to first point of delivery.

**MARNING:** This product can expose you to chemicals, including Urethane (Ethyl Carbamate), which are known to the State of California to cause cancer and birth defects or other reproductive harm. For more information go to www.P65Warnings.ca.gov.