(Lengths do not include 1-1/8" end panels)

GHSS456RLB
 GHSS556RLB
 GHSS556RLB
 GHSS656RLB
 GHSS856RLB
 GHSS856RLB
 GHSS856RLB
 GHSS1056RLB
 GHSS1056RLB
 GHSS1256RLB
 121-1/8"L x 43"D x 55-5/8"H
 GHSS1256RLB
 146-1/4"L x 43"D x 55-5/8"H

## Included

- Integrated average product temperature of 40°F or less
- LED top & shelf lights
- One year parts & labor warranty
- Remote DX refrigeration
- Stainless steel rear exterior



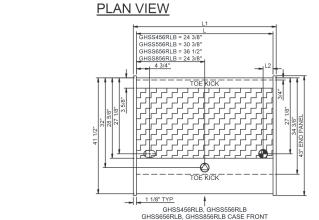
| Specify                 | Standard Features                      | Additional Options                              |  |  |  |  |
|-------------------------|--|---|--|--|--|--|
| EXTERIOR COLOR          | Laminate (stock colors)                | Laminate (non-stock colors)                     |  |  |  |  |
|                         |  | Powder coated (stock/non-stock colors)          |  |  |  |  |
|                         |  | Powder coated Silversan Black                   |  |  |  |  |
|                         |  | Stainless steel                                 |  |  |  |  |
| INTERIOR COLOR          | Powder coated Silversan Black          | Stainless steel                                 |  |  |  |  |
| LOWER FRONT PANEL COLOR | Powder coated Silversan Black          | Powder coated (stock/non-stock colors)          |  |  |  |  |
|                         |  | Stainless steel                                 |  |  |  |  |
| BASE SUPPORT            | Rail system for shims                  |   |  |  |  |  |
| BUMPER FRONT            | • 1" Boston bumper (specify color)     | 1" Stainless steel plate rail bumper            |  |  |  |  |
| END PANELS              | Full w/stainless steel mirror interior | Cutaway w/glass                                 |  |  |  |  |
|                         |  | None (specify per line-up)                      |  |  |  |  |
| PRICE TAG MOLDING       | • None                                 | 1" Price tag molding (black or silver)          |  |  |  |  |
|                         |  | Universal price tag molding (clear w/ open top) |  |  |  |  |
| REAR DOORS              | None (solid back panel)                | Solid rear swinging door(s) w/lock              |  |  |  |  |
| SHELVING                | • 14" & 16" & 18" & 22" Solid shelving | • 14" & 16" & 18" & 22" Glass shelving          |  |  |  |  |
| LIGHTS                  | LED 3500K w/ frosted lens              | LED 4000K w/ frosted lens                       |  |  |  |  |
| ELECTRICAL CONNECTION   | Electrical leads (remote)              |   |  |  |  |  |
| REFRIGERATION           | Remote DX refrigeration                | Remote w/thermostat, solenoid & TXV             |  |  |  |  |
| SENSOR                  | • None                                 | CPC discharge air sensor (remote)               |  |  |  |  |
| ACCESSORIES             |  | Drain strainer                                  |  |  |  |  |
|                         |  | Night curtain, retractable, non-locking         |  |  |  |  |
|                         |  | Removable wire security cover, locking          |  |  |  |  |

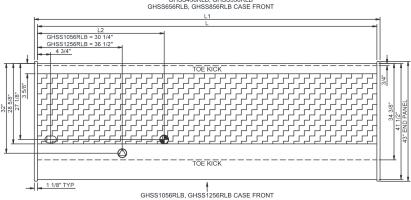
21873603

## Structural Concepts

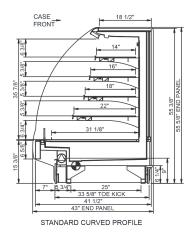
DELIVERING FRESH. ALWAYS.™

| Intende | ed Environment: Type I - [    | nation below.             |    |
|---------|-------------------------------|---------------------------|----|
| Zone    | Intended Product To Be Displa | Warmest Avg Prod Temp ° F |    |
| 1       | Packaged refrigerated product | s                         | 40 |





SIDE VIEW



NOTE: ALL DIMENSIONS APPROXIMATE

ELECTRICAL JUNCTION BOX (SUPPLIED WITH 6" LEADS OR POWER CORD).

LOCATION OF DRAIN TUBE FOR REMOTE REF.
ONLY (SUPPLIED WITH 34" OR 132" PVC TUBE).

REFRIGERATION LINE CONNECTION.

REMOTE FLOOR SINK & UTILITIES
ACCESS AREA.

. <u>[∴]</u> s: [X] □

SELF-CONTAINED CASE SERVICE ACCESS AREA.

DRY CASE SERVICE ACCESS AREA.

| Model Technical Specifications |        |        |       |                        |            |         |     |      |      |       |       |                |       |                       |                       |           |
|--------------------------------|--------|--------|-------|------------------------|------------|---------|-----|------|------|-------|-------|----------------|-------|-----------------------|-----------------------|-----------|
| Model                          | L"     | L1"    | L2"   | System Circuit Volts   |            |         | Phs | Freq | Amps | Watts | Wires | NEMA Plug      | SST   | Conv.<br>Rack<br>BTUH | Para.<br>Rack<br>RTUH | Est<br>Wt |
| GHSS456RLB                     | 48.75  | 51.00  | 3.50  | Remote (DX)            | Circuit #1 | 110-120 | 1   | 60   | 1.48 | 81    | 2+G   | Leads Multiple | 24.00 | 4579                  | 4240                  | 725       |
| GHSS556RLB                     | 60.63  | 62.88  | 3.50  | Remote (DX)            | Circuit #1 | 110-120 | 1   | 60   | 2.34 | 158   | 2+G   | Leads Multiple | 24.00 | 6696                  | 6200                  | 1,050     |
| GHSS656RLB                     | 73.13  | 75.38  | 3.50  | Remote (DX)            | Circuit #1 | 110-120 | 1   | 60   | 2.62 | 218   | 2+G   | Leads Multiple | 24.00 | 7646                  | 7080                  | 925       |
|                                |        |        |       | Remote (GLYCOL 35%)    | Circuit #1 | 110-120 | 1   | 60   | 2.62 | 193   | 2+G   | Leads Multiple | 24.00 | 7646                  | 7080                  | í l       |
| GHSS856RLB                     | 97.50  | 99.75  | 3.50  | Remote (DX)            | Circuit #1 | 110-120 | 1   | 60   | 3.67 | 225   | 2+G   | Leads Multiple | 24.00 | 10152                 | 9400                  | 1,250     |
|                                |        |        |       | Remote (GLYCOL 35%)    | Circuit #1 | 110-120 | 1   | 60   | 3.67 | 210   | 2+G   | Leads Multiple | -     | 10152                 | 9400                  | í l       |
| GHSS1056RLB                    | 121.13 | 123.38 | 40.50 | Remote (DX)            | Circuit #1 | 110-120 | 1   | 60   | 3.04 | 188   | 2+G   | Leads Multiple | 20.00 | 13392                 | 12400                 | 1,300     |
|                                |        |        |       | Remote (GLYCOL 35%)    | Circuit #1 | 110-120 | 1   | 60   | 3.04 | 188   | 2+G   | Leads Multiple | 20.00 | 13392                 | 12400                 |           |
| GHSS1256RLB                    | 146.25 | 148.50 | 45.13 | Remote (DX)            | Circuit #1 | 110-120 | 1   | 60   | 4.51 | 338   | 2+G   | Leads Multiple | 24.00 | 15228                 | 14100                 | 1,500     |
|                                |        |        |       | Remote (GLYCOL 35%)    | Circuit #1 | 110-120 | 1   | 60   | 4.51 | 374   | 2+G   | Leads Multiple | 24.00 | 10800                 | 10000                 | í l       |
|                                |        |        |       | Remote (R744 TRANSCRIT | Circuit #1 | 110-120 | 1   | 60   | 4.51 | 338   | 2+G   | Leads Multiple |       | 15228                 | 14100                 | í l       |

\*\*\* Does not include electric defrost on freezer models.

Regulatory Approvals:

All Models

Accordance with AHRI Std 1200

ETL Listed to UL 471

ETL Listed to CAN/CSA 22.2 No. 120

ETL Sanitation to NSF/ANSI 7





## **Important Notes:**

- 1) ELECTRICAL NOTE: If GFCI is required, a GFCI breaker MUST be used in lieu of a GFCI receptacle.
- 2) 45" minimum door entry clearance required (without shipping skid).
- 3) Units must be shimmed during installation to ensure the unit is level and plumb.

▲ WARNING: This product can expose you to chemicals, including Urethane (Ethyl Carbamate), which are known to the State of California to cause cancer and birth defects or other reproductive harm. For more information go to www.P65Warnings.ca.gov.