• B3924RH

39"L x 26-1/8"D x 62-5/8"H

Included

- Blue Fin coated coil
- Breeze self-contained refrigeration
- Condensate pan (self-contained refrig. only)
- Integrated average product temperature of 160°F in hot section and 40°F or
- One year parts & labor; 5 year compressor warranty
- Removable deck pans provide complete access to evaporator coil & refrigeration connections
- Shelving removable and adjustable on 1" centers
- · Stainless steel interior
- Top light (matches shelf lights)



Specify	Standard Features	Additional Options					
EXTERIOR COLOR	Laminate (stock colors)	Laminate (non-stock colors)					
		Stainless steel					
INTERIOR COLOR	Stainless steel						
LOWER FRONT PANEL COLOR	Powder coated Silversan Black	Stainless steel (must choose stainless exterior)					
REAR EXTERIOR COLOR	Stainless steel						
BASE SUPPORT	Casters w/ levelers						
BUMPER FRONT	• None	1" Boston bumper, black					
END PANELS	Full w/stainless steel mirror interior	Cutaway w/glass					
REAR DOORS	None (solid back panel)	Solid rear swinging doors					
SHELVING - HEATED SIDE	Individually controlled heated solid						
	shelves (3), non-lighted						
SHELVING - REF. SIDE	Metal shelves (3), lighted (LED)						
LIGHTS - HEATED SIDE	LED 3500K w/ frosted lens top light						
LIGHTS - REF. SIDE	LED 3000K w/ frosted lens	LED 3500K w/ frosted lens					
		LED 4000K w/ frosted lens					
ELECTRICAL CONNECTION	6' Straight blade power cord						
	(self-cont.)						
MISCELLANEOUS		Second year parts & labor warranty (excludes					
		compressor)					

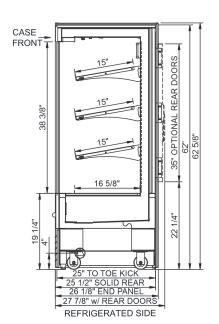
Structural Concepts

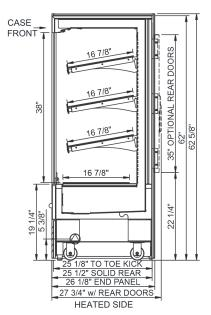
DELIVERING FRESH. ALWAYS.™

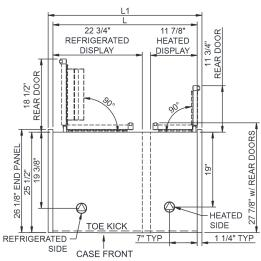
Intended Environment: Type I - Designed to operate in ambient conditions of 75°F with 55% relative humidity unless noted otherwise in system information below.					
Zone	Intended Product To Be Displayed	Warmest Avg Prod Temp ° F			
1	Packaged refrigerated products	40			
2	Packaged heated product	160			

PLAN VIEW

SIDE VIEW







REFRIGERATION CONNECTIONS ONLY ACCESSIBLE BY PULLING OUT CONDENSOR DRAWER

NOTE: ALL DIMENSIONS APPROXIMATE

ELECTRICAL JUNCTION BOX (SUPPLIED WITH 6" LEADS OR POWER CORD). LOCATION OF DRAIN TUBE FOR REMOTE REFONLY (SUPPLIED WITH $\frac{3}{4}$ " OR $\frac{11}{2}$ " PVC TUBE).

REFRIGERATION LINE CONNECTION.

REMOTE FLOOR SINK & UTILITIES

SELF-CONTAINED CASE SERVICE ACCESS AREA.

DRY CASE SERVICE ACCESS AREA.

			(H 700	LOO AIRLA.										
Model Technical Specifications																
Model	L"	L1"	L2"	System Circuit Volts			Phs	Frea	Amps	Watts	Wires	NEMA Plua	SST	Conv. Rack	Para. Rack	Est Wf
B3924RH	36.50	39.00	.00	Self-Contained (R513A)	Circuit #1	110-120	1	60	20.69	1,792	2+G	5-30P or L5-30P	N/A	N/A	N/A	800

*** Does not include electric defrost on freezer models.

Regulatory Approvals:				
All Models	ETL Listed to UL 197			
	ETL Listed to CAN/CSA 22.2 No. 109			
	ETL Sanitation to NSF/ANSI 4			
.vep.				



Important Notes:

- 1) ELECTRICAL NOTE: If GFCI is required, a GFCI breaker MUST be used in lieu of a GFCI receptacle
- 2) Performance issues (product temperatures, water on floor, etc.) caused by adverse conditions are not covered by warranty.
- 3) Keep unit at least 15' from exterior doors, overhead HVAC vents, or any air curtain disruption.
- 4) Do not expose unit to direct sunlight or any heat source (ovens, fryers, etc.).
- 5) Compressor air lower front intake and upper front discharge. Front panel cannot be blocked.

▲ WARNING: This product can expose you to chemicals, including Urethane (Ethyl Carbamate), which are known to the State of California to cause cancer and birth defects or other reproductive harm. For more information go to www.P65Warnings.ca.gov.

21902015